ORIGINAL ARTICLE



Biomechanical assessment of various punching techniques

Jiri Adamec¹ · Peter Hofer² · Stefan Pittner² · Fabio Monticelli² · Matthias Graw¹ · Jutta Schöpfer¹

Received: 19 August 2020 / Accepted: 2 October 2020 / Published online: 14 October 2020 \odot The Author(s) 2020

Abstract

Punches without the use of instruments/objects are a common type of body violence and as such a frequent subject of medicolegal analyses. The assessment of the injuries occurred as well as of the potential of the assault to produce severe body harm is based on objective traces (especially the documented injuries of both parties involved) as well as the-often divergent-descriptions of the event. Quantitative data regarding the punching characteristics that could be used for the assessment are rare and originate mostly in sports science. The aim of this study was to provide physical data enabling/facilitating the assessment of various punching techniques. A total of 50 volunteers took part in our study (29 males and 21 females) and performed severe punches with the fist, with the small finger edge of the hand (karate chop), and with the open hand with both the dominant and the non-dominant hands in randomized order. The strikes were performed on a boxing pad attached to a KISTLER force plate (sampling frequency 10,000 Hz) mounted on a vertical wall. The punching velocity was defined as the hand velocity over the last 10 cm prior to the contact to the pad and ascertained by using a high-speed camera (2000 Hz). Apart from the strike velocity, the maximum force, the impulse (the integral of the force-time curve), the impact duration, and the effective mass of the punch (the ratio between the impulse and the strike velocity) were measured/calculated. The results show a various degree of dependence of the physical parameters of the strikes on the punching technique, gender, hand used, body weight, and other factors. On the other hand, a high degree of variability was observed that is likely attributable to individual punching capabilities. In a follow-up study, we plan to compare the "ordinary" persons with highly trained (boxers etc.) individuals. Even though the results must be interpreted with great caution and a direct transfer of the quantitative parameters to real-world situations is in general terms not possible, the study offers valuable insights and a solid basis for a qualified forensic medical/biomechanical assessment.

Keywords Punch · Impulse · Fist · Open hand · Forensic biomechanics

Introduction

Punches are a common kind of body violence and are being assessed on a regular basis in expert witness testimonies. Apart from the correspondence between the asserted assault and the documented injuries, often questions are raised regarding the punch intensity (both the actual and the hypothetically possible

Jiri Adamec and Peter Hofer contributed equally to this work.

Jiri Adamec jiri.adamec@med.uni-muenchen.de

> Peter Hofer peter.hofer@sbg.ac.at

¹ Institute of Legal Medicine, Ludwig-Maximilian-University, Nussbaumst. 26, 80336 Munich, Germany

² Department of Forensic Medicine, Paris-Lodron University of Salzburg, Ignaz Harrer St. 79, 5020 Salzburg, Austria for the involved individual and the particular kind of assault) and other biomechanical aspects regarding the specific act of violence (oftentimes with significant differences among the participants and/or witnesses). Considering any rank order of violent acts, there seems to be a general agreement that a strike with the palm is less violent than a fist punch [1], though sufficiently objectifiable biomechanical data to support or dismiss this opinion are missing. However, in the current literature, there are also (mostly) individual cases in which comparatively serious injuries are said to have occurred as a result of blows with the open hand so that such a statement must at least be critically questioned [2, 3].

Although there is some knowledge regarding punching capabilities in different settings, mostly related to sports and/or martial arts with punch intensity measured by different methods [4–9], to our knowledge there is no comprehensive study concentrating on forensic aspects of various kinds of strikes and punches with intraindividual and interindividual comparisons.

Table 1 The characteristics of the subjects

	Male	Female	All
Number of subjects	29	21	50
Age (mean; min/max) [year]	38; 21/58	29; 21/44	34; 21/58
Body mass (mean; min/max) [kg]	87; 56/125	61; 46/82	76; 46/125
Body length (mean; min/max) [cm]	180; 165/196	167; 150/181	174; 150/196
Handedness (right/left)	28/1	20/1	48/2

This study aimed to obtain a data basis enabling to characterize various aspects of punching performance for both the dominant and non-dominant hands, for men and women, and for various kinds of punching techniques for the use in legal medical assessment.

Methods

A total number of 50 volunteers participated in the study (29 males, 21 females). First, each subject was explained the objective and the procedure and signed an informed consent prior to the measurement. The study has been approved by the ethical committee of the Ludwig-Maximilians-University (LMU) Munich. Individuals with health issues regarding one or both arms as well as persons that experienced relevant (> 1 year regularly) "punching" training (boxing, kickboxing, karate, martial arts, etc.) were excluded. The main anthropometric characteristics of the volunteers are summarized in Table 1.

The volunteers performed punches of three kinds-a fist punch (a punch with the knuckles of the clenched hand), a karate chop (a punch with the small finger edge of the hand, sometimes referred to as knife hand strike), and a palm strike (a punch with the palm aka a powerful slap). There were no precise instructions as how to perform the punching (for example, whether the chop should be performed as a forehand or as a backhand strike, whether the fingers should be held straight or flexed during the karate chop) and the volunteers were free to adopt any body position they liked before each punch. As a target, a punching pad $(40 \times 20 \times 11 \text{ cm})$ was fastened on a KISTLER force plate (Type 9286 B, used with the Bioware software; sampling rate 10,000 Hz). In the course of the measurement session with each volunteer, three strikes were performed of every kind both with the dominant and the non-dominant hands. From the three measurements of the same kind, the one yielding the highest impulse (obtained by the integration of the force-time curve) was selected for further analysis. The last phase of the punch was recorded by a highspeed camera (Olympus® i-Speed 3 with the Nikon®-Lens AFNikkor 50 mm f/1, 8D; recording frequency 2000 Hz) and by measuring the time necessary for the hand to cover the last 10 cm before the impact and the velocity of the strike was calculated. The measurement setup is illustrated in Fig. 1. The hand motion was tracked manually in the video; a set of points was marked on the hand prior to the measurement in order to enhance the tracking process.

Fig. 1 The measurement setup

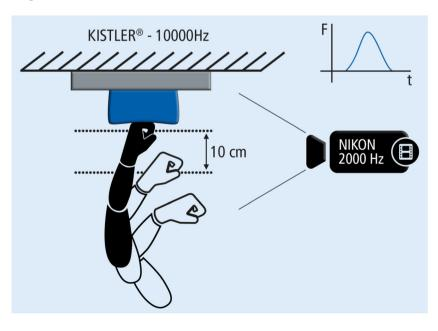


Table 2 The overview of punch parameters of the whole sample (n = 50). In 5 volunteers, the velocity of the karate chop with the dominant hand could not be measured; thus, n = 45 for the parameters velocity and effective mass; the corresponding values are marked by an

asterisk. Italicized values are the mean values of parameters that differed significantly between the dominant and the non-dominant hands as indicated by the Wilcoxon test

	Maximum force (N)		Impulse (Ns)			Impulse duration (s)			Velocity (ms ⁻¹)			Effective mass (kg)			
	Hand	Chop	Fist	Hand	Chop	Fist	Hand	Chop	Fist	Hand	Chop	Fist	Hand	Chop	Fist
Dom.															
Mean	2215	1864	1523	15.02	12.35	19.57	0.015	0.015	0.026	12.4	11.6*	7.7	1.25	1.04*	2.597
St. dev.	776	697	446	6.49	4.18	6.63	0.004	0.001	0.005	2.4	2.4*	1.3	0.69	0.27*	0.86
Min	904	778	673	7.72	5.26	9.01	0.011	0.011	0.016	8.7	7.4	5.3	0.56	0.55	1.09
Max	4313	3809	2485	38.92	21.05	37.83	0.029	0.018	0.041	18.2	16.7	11.1	4.47	1.69	4.56
Non-dom.															
Mean	1540	1512	1290	12.68	10.97	16.72	0.017	0.016	0.027	8.5	10.1	6.1	1.53	1.09	2.756
St. dev.	551	699	646	5.50	3.94	6.72	0.004	0.003	0.007	1.3	2.2	1.0	0.74	0.33	1.02
Min	674	347	495	5.79	4.32	6.36	0.012	0.012	0.014	5.6	6.7	4.4	0.77	0.39	0.80
Max	3605	3402	4639	35.29	18.90	37.00	0.033	0.028	0.049	12.5	16.7	8.3	4.77	2.03	5.20

After a warm-up of each volunteer, the length of which was individual (until one felt comfortable with the setup and with him/her performing all kinds of punches with both hands), a

total number of 18 trials were performed (three punches of three kinds for both hands) in a randomized order to eliminate possible learning and/or fatigue effects.

Table 3 The overview of punch parameters of the male (n = 29) and female (n = 21) subsamples. Italicized values are the mean values of parameters that differed significantly between the male and the female subsamples as indicated by the Mann-Whitney test. In 5 male volunteers,

the velocity of the karate chop with the dominant hand could not be measured; thus, n = 24 for the parameters velocity and effective mass in the male subsample; the corresponding values are marked by an asterisk

	Maximum force (N)		(N)	Impulse (Ns)			Impulse duration (s)			Velocity (ms ⁻¹)			Effective mass (kg)		
	Hand	Chop	Fist	Hand	Chop	Fist	Hand	Chop	Fist	Hand	Chop	Fist	Hand	Chop	Fist
Male (n =	= 29)														
Dom.															
Mean	2641	2192	1665	17.95	14.995	22.84	0.015	0.015	0.027	13.1	12.7*	8.0	1.43	1.21*	2.93
St. dev.	682	633	401	5.53	3.08	5.73	0.004	0.001	0.005	2.3	2.3*	1.2	0.67	0.24*	0.81
Min	1560	1152	932	9.60	8.24	10.49	0.011	0.013	0.017	8.7	8.3	5.7	0.82	0.87	1.15
Max	4313	3809	2485	38.92	21.05	37.83	0.029	0.018	0.041	18.2	16.7	11.1	4.47	1.69	4.56
Non-dor	n.														
Mean	1806	1811	1506	14.72	13.38	20.16	0.017	0.016	0.029	8.8	10.8	6.2	1.72	1.27	3.27
St. dev.	525	600	714	5.01	2.90	6.25	0.005	0.002	0.007	1.3	2.4	0.9	0.73	0.27	0.93
Min	937	1002	688	8.69	7.78	10.09	0.013	0.013	0.018	6.7	6.7	4.4	0.87	0.89	1.77
Max	3605	3188	4639	35.29	18.90	37.00	0.033	0.023	0.049	12.5	16.7	8.3	4.77	2.03	5.20
Female (<i>n</i>	n = 21)														
Dom.															
Mean	1628	1412	1326	10.98	8.76	15.07	0.014	0.014	0.025	11.5	10.4	7.3	1.00	0.84	2.12
St. dev.	421	489	430	5.42	2.37	4.82	0.004	0.001	0.005	2.1	1.8	1.2	0.64	0.15	0.67
Min	904	778	673	7.72	5.26	9.01	0.011	0.011	0.017	8.7	7.4	5.3	0.56	0.55	1.09
Max	2423	2629	1959	33.41	16.88	30.51	0.027	0.016	0.04	0	14.3	9.5	3.67	1.18	3.51
Non-dor	n.														
Mean	1173	1099	992	9.87	7.65	12.00	0.017	0.016	0.024	8.2	9.3	6.0	1.25	0.83	2.03
St. dev.	318	605	351	4.84	2.42	3.64	0.004	0.004	0.004	1.2	1.5	1.0	0.68	0.21	0.61
Min	674	347	495	5.79	4.32	6.36	0.012	0.012	0.014	5.6	7.4	4.7	0.77	0.39	0.80
Max	1933	3402	1909	29.69	16.14	20.56	0.026	0.028	0.036	10.5	12.5	8.3	4.01	1.30	3.03

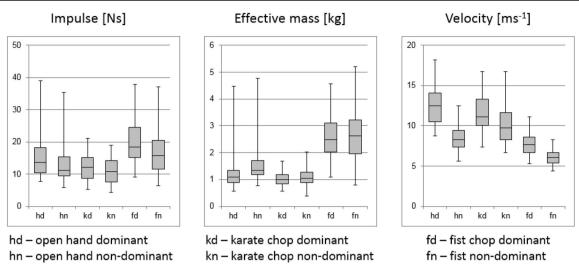


Fig. 2 Boxplots of the most important punch parameters for the dominant and non-dominant hands

Since many (14 out of 30) of the measured/calculated impact parameters of various punch types turned out not to be normally distributed (the Shapiro test was used to test the normality of distribution), the Wilcoxon test was used to test the difference between the paired values for the dominant and non-dominant hands.

Accordingly, the Mann-Whitney test was used to test the differences between male and female subsamples.

Finally, the Friedman test was used to assess differences among the parameters of the three different punching techniques for the whole group. Post hoc tests (applicable only in case of significant Friedman test results) were performed according to the conservative Nemenyi method.

For all statistical analyses, a significance level of 0.05 was selected.

Results

The basic characteristics of the measured/computed punch parameters are summarized in Tables 2 and 3 for the whole sample and for male and female volunteers, respectively. In both tables, significantly different parameters are italicized.

Figures 2 and 3 give a graphic overview of the parameter distribution and allow a comparison between dominant and non-dominant hands (Fig. 2) and between male and female volunteers (Fig. 3).

The Friedman test showed significant differences among the different punch types for all the parameters on a 0.05 significance level. The post hoc testing, according to the Nemenyi method, revealed that the fist punch parameters differed from the ones of the two other punch types in both the dominant and non-dominant hands. A significant difference

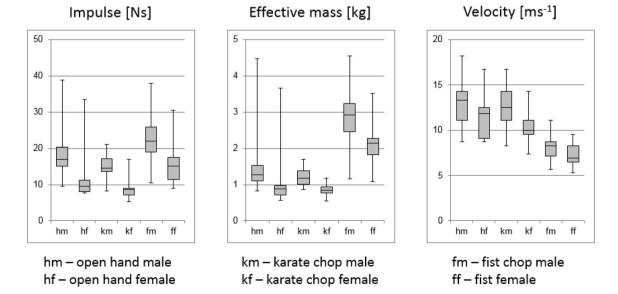


Fig. 3 Boxplots of the most important punch parameters for the male and female subsamples

between the palm strike and the karate chop showed for the maximum force and the impulse of the dominant hand and for the impulse, velocity, and effective mass of the non-dominant hand.

An example of the final phase of the hand movement and the respective force-time curves for the three punch types is shown in Figs. 4 and 5. The striking difference between the volunteers—the long duration of the palm strike in volunteer B as compared with that in volunteer A—is based on the striking technique. For most volunteers, the impact duration was the longest for the fist punch and the shortest for the palm strike.

The Spearman correlation showed a statistically significant relationship between the body height and the impulse/

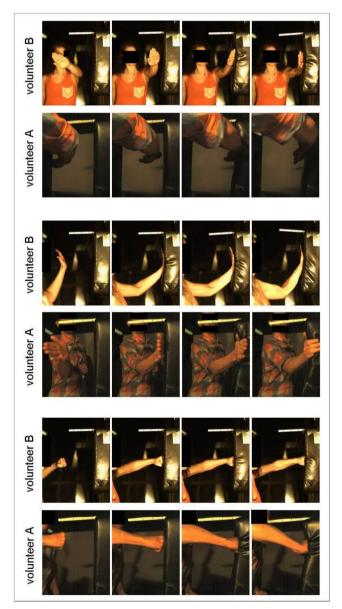


Fig. 4 The final movement sequence of the punching movement of volunteers A and B. Top: karate chop. Center: palm strike. Bottom: fist punch

effective mass and even stronger between the body weight and these parameters for all punch types; the correlation coefficient values ranged between 0.39 and 0.80 (see Table 4).

Discussion

The presented data constitute a solid basis for the comparison of the most relevant physical parameters of different punching techniques and the understanding of punch dynamics under various circumstances. However, the reader should realize that it is not possible to relate the measured quantitative parameters directly to the known biomechanical tolerance values of various tissues of the human head in real-world forensic analyses.

The padding—necessary for the sake of volunteer safety has naturally modified the impact and thus the dynamic parameters obtained in the lab cannot be viewed as applicable to punches between the hand and the head/face of a person. Whereas the punch velocity should not be affected at all and the impulse and effective mass presumably only to a small extent (considering a comparable situation with supported head, see below), the maximum force and the impact duration on the other hand were definitely altered by the padding—in punches against the pad, longer impacts and lower force amplitudes are expected than if they would have been registered in punches against the head (i.e., a sturdy bone structure covered by a thin deformable layer of the skin).

Regarding the injury risk associated with punches against the head, the impulse in combination with the surface area (i.e., the form) and the rigidity of the impactor are crucial. A large-area contact leads to lower stresses in the affected tissues and thus a lower injury risk for contact injuries. The same amount of (maximum) force in a palm strike with the whole palm and finger area contacting the head leads to a significantly lower injury risk than in a fist punch of the same force amplitude (with force being transmitted solely through the knuckles of the basis of the long fingers). The small contact area, the high rigidity of the impactor, and the high impulse of the fist punch make this punch type the most effective/dangerous as expected.

In accordance with our previous findings in a study dealing with slaps in different graduations [10], this study revealed that most subjects performed the palm strike not as a punch with the contact force evenly distributed on the palm and the volar aspects of the fingers (as is the case with slaps performed as "symbolic" punches). However, they hit the boxing pad primarily with the lower part of the hand/the wrist region. This lowers the area of (severe) contact and increases the effective mass and thus makes the palm strike more powerful—and more dangerous—than one might intuitively expect. Our data suggest in consideration of the biomechanical tolerance of the skull [11–16] that facial fractures and other injuries could easily result from such punches. The analysis of

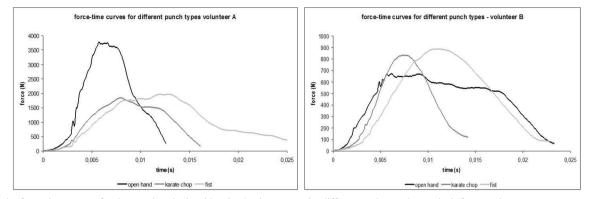


Fig. 5 The force-time curves for the punches depicted in Fig. 4. Please note the different scales on the vertical (force) axis

the casework at the Institute of Legal Medicine of the Munich University revealed that such injuries do occur after palm strikes, even though not frequently [17].

As it is a well-known fact, the injury risk of a punch depends to a high degree in the assailant's technical skills. There seems to be little improvement in the punch velocity by training [18]. It appears that the impact force and thus the injury risk are higher in skilled persons because of them linking more of the mass of the striking arm into the punch [9, 18].

Another factor influencing the punch kinetics to a high degree is the support (or the lack thereof) of the target. In punches against a free moving, initially stationary, or moving head, it would have been accelerated in the direction of the punch and thus the impact energy transformed in both deformation and kinematic energy. Our test setup allowed only for deformation and corresponded thus to a situation with restrained head movement (head placed on the ground or leaned against a wall or strikes downwards against the top of the head supported by the spine). Situations of this kind lead to a higher impact force compared with free moving head. Introducing a mass scaling factor as a ratio between the head mass (approximately 4.5 kg) and the mass of the impacting body part [19] estimated a more than fourfold increase of the mean impact force for supported head in stomping based on the assumption of 15 kg impact mass of the foot/leg complex; using the same procedure and an effective impact mass of 1–4 kg, an increase of 20-90% of the mean contact force can be derived for punches as a rough estimate.

The results exhibit a considerable amount of interindividual variability in the punch parameters. The data show a significant relationship between the punch severity and the anthropometrical characteristics, especially between the effective mass and the resulting impulse and effective mass of the punch; the correlation coefficients ranged between 0.5 and 0.80 and thus, the relationship appears to be as tight as the one between the body height and the body weight (0.73 for our sample).

As expected, male subjects performed in general more severe punches (higher impulse) and the punches with the dominant hand were more effective than with the non-dominant hand for both male and female volunteers. However, the value ranges overlap, and the individual punching capabilities cannot be estimated simply based on the gender, punch type, dominant or non-dominant hand used etc.

Even though punches with the dominant hand are stronger and the volunteers felt much more comfortable punching with the dominant hand, the non-dominant hand can produce an impulse of comparable intensity; interestingly, the punch velocity was most times (much) lower with the non-dominant hand, but the effective mass (slightly) was higher suggesting generally a good punching technique of the non-dominant hand.

It is to note that in our sample only persons without special training (box, martial arts, etc.) were included. A long-term training of punching capabilities would presumably lead to a significant increase in punch severity [20, 21]; this particular issue will be addressed in our future study; common sense as well as the known literature data suggests that special training is a critical factor determining punching capabilities (together with body mass).

	Fist pa	ılm			Karate	e chop			Palm strike				
	Dom.		Non-dom.		Dom.		Non-dom.		Dom.		Non-dom.		
	Ι	$m_{\rm eff}$											
B. H. B. W.	0.60 0.78	0.46 0.76	0.48 0.68	0.49 0.73	0.55 0.64	0.67 0.80	0.51 0.67	0.41 0.60	0.55 0.68	0.45 0.62	0.53 0.68	0.39 0.5	

 Table 4
 Spearman correlation

 between body height/body weight
 and the impulse/effective mass for

 different punching techniques
 fiftherent

Limitations

The target (the punching pad) height was predefined and thus could not be chosen freely by each volunteer. However, its size (target surface approx. 40×20 cm) and placement with its long side vertically allowed for individual tuning of the punching motion.

As opposed to a punch against an opponent, the measurement setup was such as apart from the padding there was no yield of the target (no movements of the target due to the impact force). This might have influenced the punch perception and thus the performance of the volunteers. However, the setup was the same for all volunteers and all covered punch scenarios so that the results are comparable. Moreover, the measurements started only after each participant warmed up and felt comfortable carrying out punches against the pad.

Acknowledgements Open Access funding enabled and organized by Projekt DEAL.

Compliance with ethical standards

Conflict of interest The authors declare that they have no conflict of interest.

Ethical approval The study has been approved by the ethical committee of the Ludwig-Maximilians-University (LMU) Munich.

Informed consent All volunteers signed an informed consent.

Open Access This article is licensed under a Creative Commons Attribution 4.0 International License, which permits use, sharing, adaptation, distribution and reproduction in any medium or format, as long as you give appropriate credit to the original author(s) and the source, provide a link to the Creative Commons licence, and indicate if changes were made. The images or other third party material in this article are included in the article's Creative Commons licence, unless indicated otherwise in a credit line to the material. If material is not included in the article's Creative Commons licence and your intended use is not permitted by statutory regulation or exceeds the permitted use, you will need to obtain permission directly from the copyright holder. To view a copy of this licence, visit http://creativecommons.org/licenses/by/4.0/.

References

- Osman M, Pupic D, Baigent N (2017) How many slaps is equivalent to one punch? New approaches to assessing the relative severity of violent acts. Psychol Violence 7(1):69–81
- Hanigan WC, Peterson RA, Njus G (1987) Tin ear syndrome: rotational acceleration in pediatric head injuries. Pediatrics 80(5): 618–622
- Luyet FM, Wipperfurth J, Palm A, Knox BL (2016) Skin lesions and other associated findings in children with abusive head trauma. J Fam Violence 31:805–814

- Bolander RP, Pinto Neto O, Bir CA (2009) The effects of height and distance on the force production and acceleration in martial arts strikes. J Sports Sci Med 8(CSSI3):47–52
- Buśko K, Staniak K, Szark-Eckardt M, Nikolaidis PT, Mazur-Różycka J, Łach P, Michalski R, Gajewski J, Górski M (2016) Measuring the force of punches and kicks among combat sport athletes using a modified punching bag with an embedded accelerometer. Acta Bioeng Biomech. 18(1):47–54
- Lenetsky S, Brughelli M, Nates RJ, Cross MR, Lormier AV (2018) Variability and reliability of punching impact kinetics in untrained participants and experienced boxers. J Strength Cond Res. 32(7): 1838–1842
- Nakano G, Iino Y, Imura A, Kojima T (2014) Transfer of momentum from different arm segments to a light movable target during a straight punch thrown by expert boxers. J Sports Sci. 32(6):517– 523
- Gulledge JK, Dapena J (2008) A comparison of the reverse and power punches in oriental martial arts. J Sports Sci. 26(2):189–196
- Smith MS, Dyson RJ, Hale T, Janaway L (2000) Development of a boxing dynamometer and its punch force discrimination efficacy. J Sports Sci 18:445–450
- Adamec J, Schöpfer J, Hofer P, Pittner S, Graw M, Monticelli F (2020) The slap in the face. Part 1 - general aspects and biomechanics. Rechtsmedizin 30:1–7
- Schneider DC, Nahum AM (1972) Impact studies of facial bones and skull. In: Proceedings of the 16th Stapp Car Crash Conference, Detroit, pp. 186–203
- Advani S, Powell W, Huston J, Ojala S (1975) Human head impact response—experimental data and analytical simulations. In: Proceedings of the International Conference on the Biomechanics of Impact (IRCOBI), Berlin, pp. 153–162
- Allsop D, Perl TR, Warner CY (1991) Force/deflection and fracture characteristics of the temporoparietal region of the human head. In: Proceedings of the 35th Stapp Car Crash Conference, Detroit, pp. 269–278
- Nahum AM, Gatts JD, Gadd CW, Danforth JP (1968) Impact tolerance of the face and skull. In: Proceedings of the 12th Stapp Car Crash Conference, Detroit, pp. 302–317
- Advani SH, Ommaya AK, Yang WJ (1982) Human body dynamics. Claredon, Oxford
- Cormier J, Manoogian S, Bisplinghoff J, Rowson S, Santago A, McNally C, Duma S, Bolte Iv J (2010) The tolerance of the nasal bone to blunt impact. Ann Adv Automot Med 54:3–14
- Hofer P, Adamec J, Graw M, Pittner S, Monticelli F, Schöpfer J (2020) The slap in the face. Part 2 - resulting injuries and legal meaning. Rechtsmedizin 30:8–14
- Bremer S, Praxl N, Schönpflug M, Schneider K, Graw M (2003) The human punch—a forensic biomechanical research. For Sci Int 136:264
- Schirmer F, Muggenthaler H, Hubig M, Schenkl S, Koch M, Blickhan R, Mall G (2016) Biomechanical assessment of the injury risk of stomping. Int J Legal Med. 130(3):827–834
- Lenetsky S, Nates RJ, Brughelli M, Harris NK (2015) Is effective mass in combat sports punching above its weight? Hum Mov Sci 40:89–97
- Mathelitsch L, Thaller S (2009) Schlagkräftige Physik. Kampfsport. Phys Unserer Z 40:36–39

Publisher's note Springer Nature remains neutral with regard to jurisdictional claims in published maps and institutional affiliations.